THE NATURAL RESOURCE CURSE IN XINJIANG

Yin Weiwen

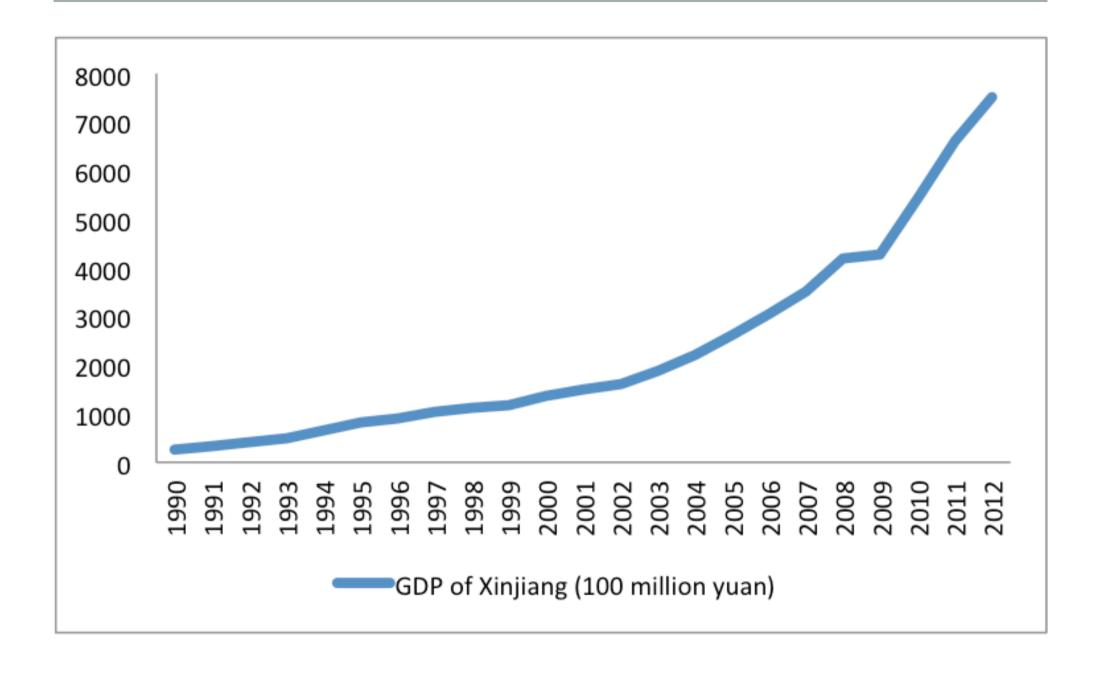
Graduate School of Public Policy, MPP/IP

51-128231



Background Information about Xinjiang

- In 2012, Xinjiang has a resident population of 22.32 million. Among them 8.47 million are Han Chinese, the majority ethnic group in China, and 10.52 million are the Uyghurs, the most populated ethnic group in the region (Xinjiang Statistical Yearbook, 2013).
- The Gross Domestic Product (GDP) of Xinjiang in 2012 is 7505.31 million RMB, and the GDP per capita is 33796 RMB in that year (Xinjiang Statistical Yearbook, 2013)
- 1 USD= 6.2 RMB



Background Information about Xinjiang

- Xinjiang has 40% of coal reserve, 22% of petroleum reserve, and 28% of gas reserve in the country.
- The coal deposits in Xinjiang are of higher quality compared to deposits in other provinces (less sulfur, more accessible).
- Oil-gas fields in Xinjiang are concentrated in Karamay, Tarim Basin, and Turfan Basin. They are three of China's 17 major gas-oil fields in the land, and are among the most productive ones.

Background Information about Xinjiang





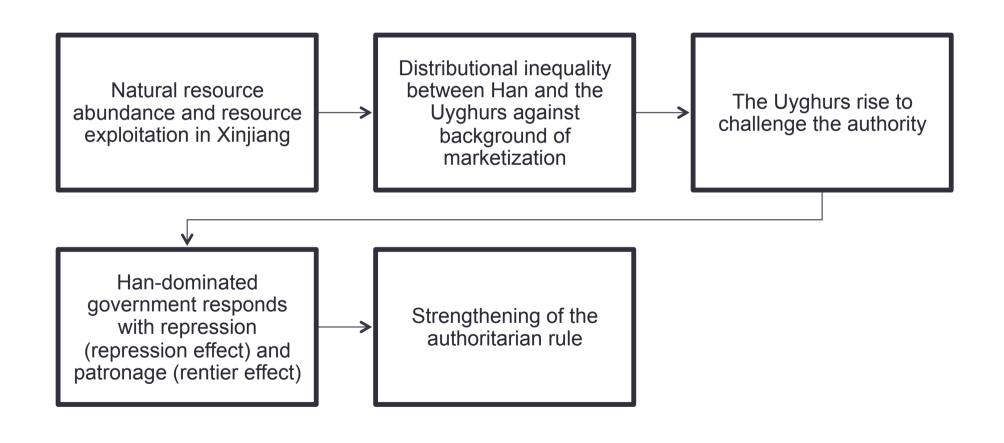
Why Xinjiang?

- Soon after Xi left Xinjiang, on April 30, 2014, a terrorist attack happened in a train station in Urumqi.
- The Kunming Terrorist Attack on March 1, 2014: 33 dead, more than 140 injured.
- Since the 1990s the frequency of terrorist attacks by Uyghur independence activists in Xinjiang has been increasing.
- The oil and gas in Xinjiang are supposed to bring prosperity to local residents. But...
- Natural resource curse is a good theoretical framework...

What is a Natural Resource Curse?

- The view that natural resources and democracy do not go together is often coupled with parallel literatures that find correlations between natural resources and slow economic growth or the onset of civil wars. Taken together, these literatures have given rise to the stylized fact that there is a "resource curse." (Haber and Menaldo, 2011)
- In other words, natural resource abundance is believed to have some negative effect on either political democratization, or economic growth, or both simultaneously. Such causal observation is usually referred as "natural resource curse".

Hypothesis



Literature Review

| | | Whether the empirical results support the "curse" | |
|--|----------------------------|--|--|
| | | Support | Not Support |
| Which dependent variable the paper is focused on | Economic Growth | Warner (1995) Sala-i-Martin and Subramanian (2003) Collier and Goderis (2009) | |
| | Political Democratiza tion | Ross (2001) Wantchekon (2002) Jensen and Wantchekon (2004) Smith (2004) Friedman (2006) Goldberg et al. (2008) Norman (2009) Ross (2009) Aslaksen (2010) Ramsay (2011) | Haber and Menaldo (2011) Wacziarg (2012) |

Ross, M. L. (2001)

- He explores the question of causality: if oil does have antidemocratic effects, what is the causal mechanism?
- (1) a "rentier effect," which suggests that resource-rich governments use low tax rates and patronage to relieve pressures for greater accountability;
- (2) a "repression effect," which argues that resource wealth retards democratization by enabling governments to boost their funding for internal security;
- (3) and a "modernization effect," which holds that growth based on the export of oil and minerals fails to bring about the social and cultural changes that tend to produce democratic government.

Ross, M. L. (2001)

- Natural Resource and Ethnic Conflict (Civil War)
- "Mineral wealth is often geographically concentrated. If it happens to be concentrated in a region populated by an ethnic or religious minority, resource extraction may promote or exacerbate ethnic tensions, as federal, regional, and local actors compete for mineral rights. These disputes may lead to larger military forces and less democracy in resource-rich, ethnically fractured states such as Angola, Burma, the Democratic Republic of Congo, Indonesia, Nigeria, Papua New Guinea, Sierra Leone, and South Africa."


Goldberg, E. et al. (2008)

- Using a new data set for the U.S. states spanning 73 years and case studies of Texas and Louisiana.
- In short, the American states look a lot like contemporary accounts of many mineral economies: Economic decisions were driven by the prospect of huge returns in oil, rent seeking was prevalent, and state governments colluded with private firms and each other to maximize the rents they might extract from the oil industry.
- How about Xinjiang? Oil and gas exploitation represents almost half of Xinjiang's fiscal revenues (Becquelin, 2004).

Literature Review (Formal Theories)

- The Mechanisms
- Ross (2001): repression effect, rentier effect, modernization effect
- Caselli (2006) argues that countries with large amounts of natural resources experience *power struggles*, in the sense that potential challengers have a stronger incentive to seek to replace the existing government, or other forms of forced change in leadership.
- Caselli, F. and Cunningham, T. (2009) suggest that future work should tackle distributional effects more explicitly.

Hypothesis



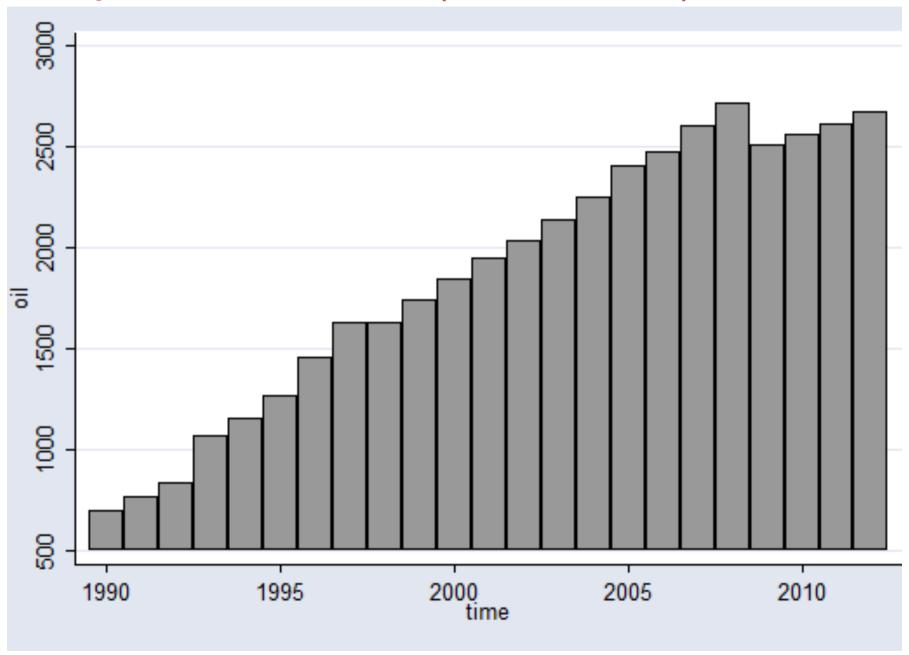
Variables and Measurement

| Variables | Measurement | Data |
|--|--|---|
| Natural Resource Abundance and Resource Exploitation in Xinjiang | Output of Oil and Gas | Xinjiang Statistical Yearbook |
| Distributional Inequality | Migration, Unemployment, Income Gap | Data on migration and relevant empirical researches using national population census data |
| Challenge from the Uyghurs | Frequency of Mass Protests Frequency of Extreme Activities (including Terrorist Attacks) | GTD |
| Repression | Public Security Budget Social Control Methods | Internet Censorship Frequency of Mass Protests |
| Patronage | Fiscal Transfer and Investment | News report |

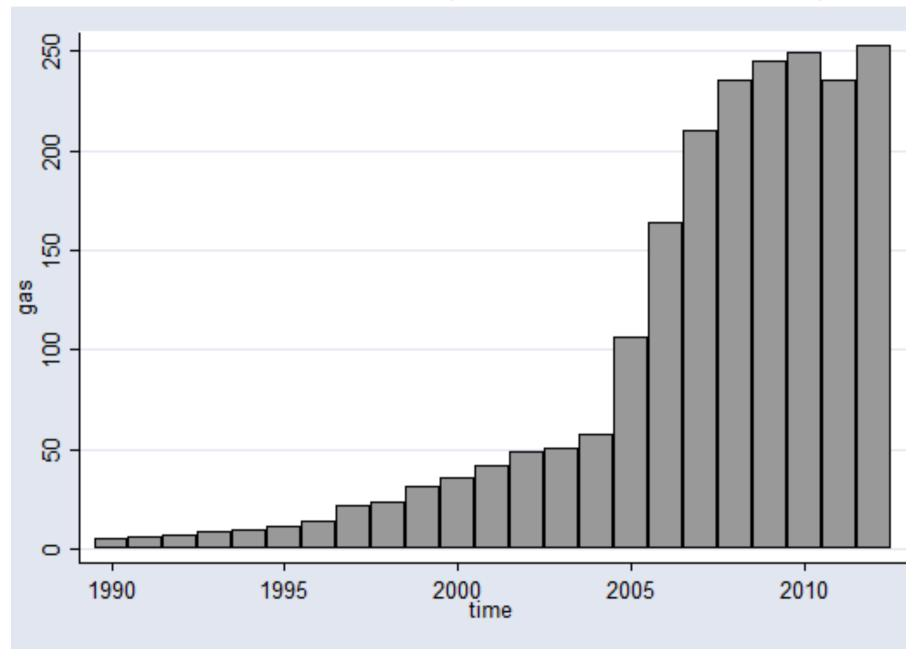
Methodology

- Within-Case Analysis
- Van Evera (1997: 58-64)
- Congruence Procedures: When using congruence procedures, the investigator explores the case looking for congruence or incongruence between values observed on the independent and dependent variable and values predicted by the test hypothesis;
- Process Tracing: In process tracing, the investigator explores the chain of events or the decision-making process by which initial case conditions are translated into case outcomes.

Output of Crude Oil (10000 tons)



Output of Natural Gas (100 million cu. m)



Migration Flood

| Dependent Variable | |
|-----------------------|--|
| Δ mipop | = migration population from other provinces in |
| | 2010 - migration population from other provinces |
| | in 2000 |
| Independent Variables | |
| $\Delta segdp$ | = GDP of secondary sector of Xinjiang in 2010 - |
| | GDP of secondary sector of Xinjiang in 2000, |
| | billion RMB |
| Δgdp | = GDP of Xinjiang in 2010 - GDP of Xinjiang in |
| | 2000, billion RMB |
| <i>∆епрор</i> | = population working in energy industry of |
| | Xinjiang in 2010 – population working in energy |
| | industry of Xinjiang in 2000 |

Migration Flood

| | Model 1 | Model 2 | Model 3 | Model 4 |
|--------------|------------|------------|------------|-------------|
| ∆segdp | 3167.94*** | | 3000.14*** | |
| | (315.47) | | (237.67) | |
| ∆enpop | | 151.28*** | 132.93*** | 73.16*** |
| | | (28.21) | (16.54) | (13.04) |
| Δgdp | | | | 2151.68*** |
| | | | | (115.48) |
| Constant | -3520.29 | 6051.86 | -1707.492 | -5589.19*** |
| | (2695.18) | (3321.539) | (2035.16) | (1582.11) |
| | | | | |
| Number of | 84 | 84 | 84 | 84 |
| Observations | | | | |
| Prob>F | 0.00 | 0.00 | 0.00 | 0.00 |
| R-square | 0.55 | 0.26 | 0.75 | 0.86 |
| Adjusted | 0.55 | 0.25 | 0.74 | 0.86 |
| R-square | | | | |

Note: The numbers in parentheses are standard errors. *p < 0.05. **p < 0.01. *** p < 0.001.

Migration Flood

| | Percentage of Ethnic | Oil or Gas Output |
|------------------------|----------------------|-------------------|
| | Minorities in 2010 | Reported in 2007 |
| XUAR | 59.52 | Not Applied |
| Urumqi City | 25.09 | Yes |
| Qaramay City | 18.35 | Yes |
| Turpan Administrative | 74.98 | Yes |
| Offices | | |
| Hami [Kumul] | 30.65 | No |
| Administrative Offices | | |
| Changji Hui | 24.69 | No |
| Autonomous Prefecture | | |
| Bortala Mongolian | 35.04 | No |
| Autonomous Prefecture | | |
| Bayangol Mongolian | 40.71 | Yes |
| Autonomous Prefecture | | |
| Aksu Administrative | 77.11 | No |
| Offices | | |
| Kizilsu Kirgiz | 93.22 | No |
| Autonomous Prefecture | | |
| Kashgar Administrative | 92.00 | No |
| Prefecture | | |
| Hotan Administrative | 96.41 | No |
| Offices | | |
| Ili Kazak Autonomous | 64.78 | No |
| Prefecture | | |
| Tacheng [Tarbagatai] | 34.27 | No |
| Administrative Offices | | |
| Altay Administrative | 61.45 | No |
| Offices | | |

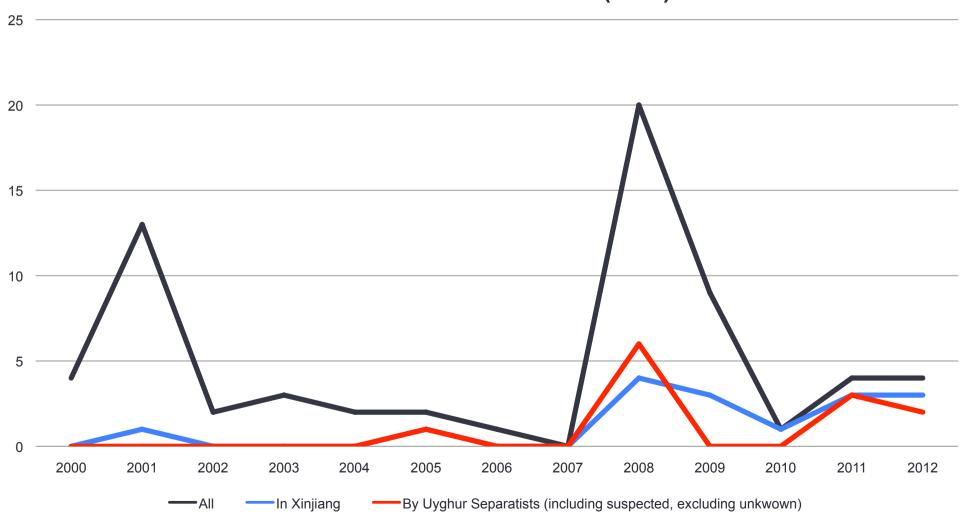


Unemployment Problem of Ethnic Minorities

- Zhu and Balchford (2012) believe it is the self-initiated/market-driven migration that has a very direct impact on both demographic and employment situations in ethnic minority areas.
- In a free market where companies, including state-owned ones, emphasize efficiency, Han Chinese do have more advantages simply because they can speak Mandarin Chinese more fluently than the Uyghurs, for whom Mandarin is a completely different language. According to a survey, only 19.88% of the Uyghurs have the ability to speak Mandarin, ranking the 50th among the 54 minorities surveyed (Han, 2013).
- That's the reason why the ADB report of 2001 identifies language policy in Xinjiang as one of the most fundamental obstacles to the upward mobility of the Uygur (Asian Development Bank, 2002: 276-277).
- Two Case Studies.

Challenges from the Uyghurs

Terrorist Attacks in China (GTD)



| Year | Date | Place |
|------|---------------------------|-----------------------------|
| 1990 | April 5 th | Akto County, Kizilsu Kirgiz |
| | | Autonomous Prefecture |
| 1992 | February 5 th | Urumqi |
| 1993 | June 17 th | Kashgar |
| 1997 | February 5 th | Yining City, Ili Kazak |
| | | Autonomous Prefecture |
| | February 25 th | Urumqi |
| 2008 | August 4 th | Kashgar |
| 2009 | July 5 th | Urumqi |
| 2012 | February 28 th | Yecheng County, Kashgar |
| | July 18 th | Hotan |
| 2013 | April 23 rd | Bachu County, Kashgar |
| | June 26 th | Shanshan County, Turpan |
| | August 20 th | Yecheng County, Kashgar |
| | November 16 th | Bachu County, Kashgar |
| | December 15 th | Shufu County, Kashgar |
| | December 30 th | Shache County, Kashgar |
| 2014 | January 24 th | Xinhe County, Aksu |
| | February 14 th | Wushi County, Aksu |

Repression

- According to official statistics released in January 2013, regional authorities allocated 9.34 billion RMB to the public security sector in 2012, a 23-percent increase over 2011.
- Information blockade that was introduced after the street riots on July 5th, 2009: the SMS system was completely shut down for almost 7 months, while it took 10 months to restore the very basic access to the Internet.
- The frequency of mass protests that broke out in Xinjiang (very counter-intuitive).



Repression

- There have been 267 mass protests with more than 100 participants in the past 13 years in Guangdong. In contrast, at the same period, the number is 5 in Xinjiang.
- Bovingdon (2013; 21-22) gives his explanation in this way:
 officials and public security personnel have kept a tight lid
 on public protest in Xinjiang; as a consequence, most
 protest has been individual or private. He also notices that
 the frequency of protests in Xinjiang was declining while
 they were on a dramatic rise in the rest of China.


Patronage

 Less than one year after the July 5th riots, in May 2010, top central government and Communist Party leaders held a "work forum" to set state economic and political objectives for Xinjiang. The meeting marks the first work forum directed at the XUAR.

Patronage

- (1) 19 provinces and municipalities, places in the rest of China that get particular benefits from Xinjiang's oil and gas, have been designated as Xinjiang partners. They are required to contribute 0.3 to 0.6 percent of their fiscal revenues from 2011 to 2020 to support Xinjiang's development. Starting in 2011 the region will receive more than \$10 billion in financial aid from this program.
- (2) Producers of crude oil and natural gas in Xinjiang will be levied a new 5 percent tax. This new tax system will be based on sales price instead of on volume as it was before. CNPC's annual crude oil production in Xinjiang is 18 million tons, while Sinopec produces 7 million tons each year. If the resources tax is collected at 5 percent, CNPC and Sinopec, China's top two oil companies, will add 5 billion RMB (\$732 million) in tax revenue to the region annually as oil prices stabilize at \$80 per barrel.

Conclusion



Policy Suggestion

- Promoting the usage of Mandarin Chinese will be beneficial for anyone in the job market.
- In fact, the communists' language policy before the 1990s should be responsible for the poor Mandarin Chinese knowledge of many Uyghurs youth.
- Of course, it would be better if Han Chinese in Xinjiang can follow some good measures in Mao era and learn Uyghur language while Mandarin is promoted by the government, as this can mitigate ethnic estrangement between Han Chinese and the Uyghurs to some extent, and appease those who feel offended by the government's language policy.